



ImageNet statistics*

- More than 14 million images have been hand-annotated by the project to indicate what objects are pictured and in at least one million of the images, bounding boxes are also provided.
- ImageNet contains more than 20,000 categories with a typical category, such as "balloon" or "strawberry", consisting of several hundred images.

Key to its success: large open data resource & challenge aspect

Erasmus MC



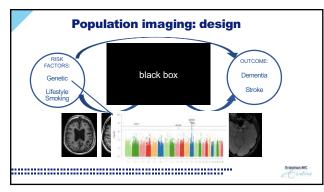




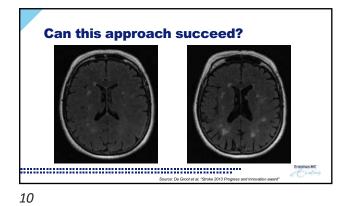
Some features may be very much dependent on health care system/settin

* See e.g. blog Julia Powles, OneZero






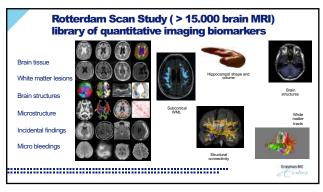




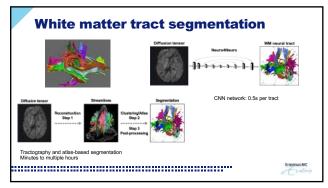




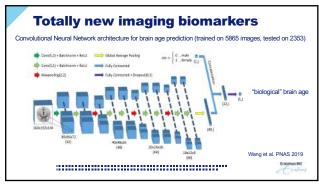




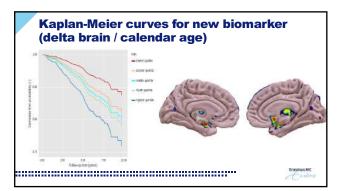
-			
-			







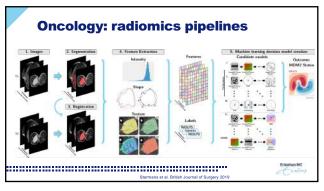




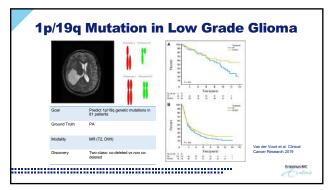












Utitit	status from non-invasive imaging data							
Table 3. Predictive performance of four clinical experts compared with the algorithm on the								
TCIA Validation Dataset.								
	Neuro-	Neuro-	Average of	Neuro-	Neuro-	Average of	Algorithm	
	surgeon 1	surgeon 2	surgeons	radiologist 1	radiologist 2	radiologiata		
Accuracy, with p value*	0.520, 0.073	0.457.	0.489	0.690, 0.720	0.574, 0.266	0.632	0.693	
AUC	0.580	0.449	0.515	0.830	0.792	0.811	0.723	
Sensitivity	0.370	0.459	0.415	0.610	0.459	0.535	0.732	
Specificity	0.820	0.455	0.638	0.840	0.795	0.818	0.617	

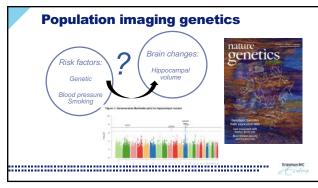
* statistical companion (Monomar) of accuracy between clinical experts AUC = area under the curve

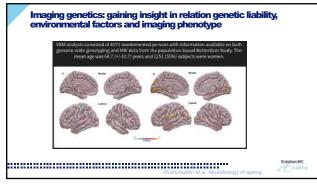





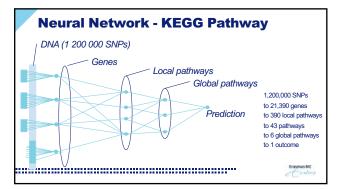
NRI


Image: state state

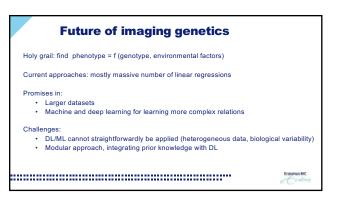









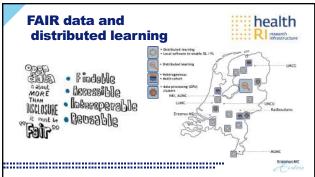


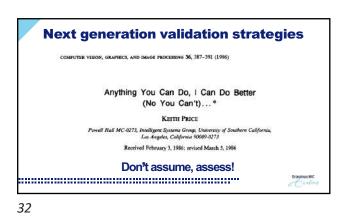




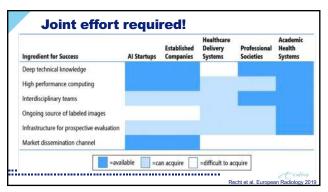


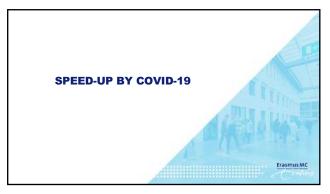







<complex-block><complex-block>












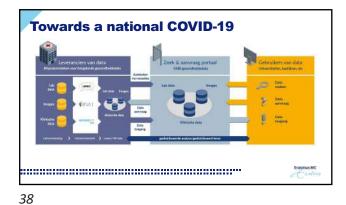
 The outcome of tomorrow's COVID-19 patient is strongly determined by having access to the data of today's patient


• To collect and find the right data, to make them accessible, and to reuse them is non-trivial

• Currently many data collection initiatives worldwide

 Health-RI provides overview of initiatives and provides services & tools and with clinical partners builds Dutch covid database of imaging and clinical data for development and objective validation AI algorithms








NvvR-Health RI Covid-19 imaging database
 Image: Second system
 NVvR Consortium

 • Consortium agreement
 • Consortium agreement

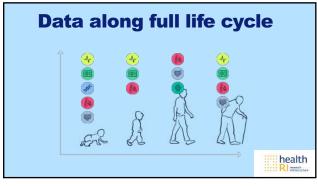
 • Processing agreements
 • Opposite from
 health RI Other perip hospi 1 ۶ 0 Θ Final curation by lealth-RI experts Research Specific Dreiecte 際 ΞA 3 XNA3 upic 1 **際** 12 ø Carrier de la restance COV Brance Carrier de la restance COV Brance Carrier de la restance COV Brance Erasp

39

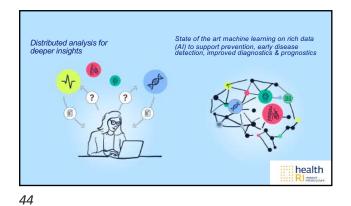














lasmus MC

